

# **2023 CCCC FACT SHEET**

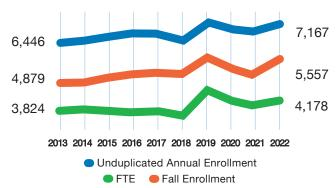
### **Top Five Transfer Universities**

Based on CCCC graduates in 2020 - 2021 or 2021 - 2022 academic years.



Data source: National Student Clearinghouse





\*Fall enrollment count differs from that reported to IPEDS. IPEDS data is a snapshot in time; the numbers reported above represent a count by the end of the term, which includes minimesters.

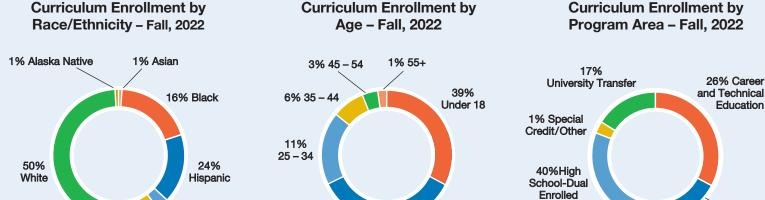
FTE = Full Time Equivalency

Sources: www.nccommunitycolleges.edu/analytics/dashboards/ instructional-fte-curriculum and

> 3% Multi 5% Unknown

Informer Reports: Enrollment by Term Curriculum Only

Promise Program Enrollment					
	2019FA	2020FA	2021FA	2022FA	
Chatham	140	203	142	131	
Harnett	210	234	192	173	
Lee	98	171	134	124	
Other	3	7	11	7	



40% 18-24

•

#### **Curriculum Enrollment by** Program Area – Fall, 2022

15% Health Sciences/Pre-Health Sciences

# **356 Students Transferred** to CCCC from other schools in Fall of 2022, accounting for **6% of Fall Enrollment**

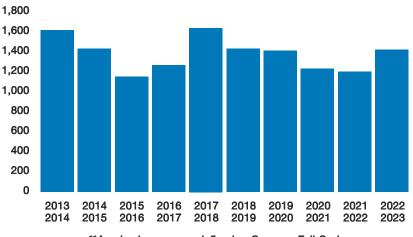
#### Average Class Size at CCCC in

Fall 2022 was 15.

#### Top 5 programs Fall 2022:

- College Transfer Pathway
- Associate in Arts
- Associate in Science
- Associate in Business Administration
- General Occupational
- Technology PreNursing

# **Students who Earned a Credential**



\*\*Academic years are defined as Summer-Fall-Spring

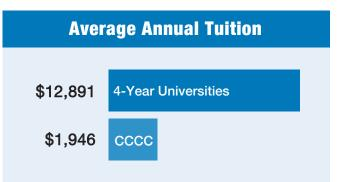
#### **Fall to Fall Curriculum Student Retention**

YEARS	*RETENTION
Fall 2017 to Fall 2018	62%
Fall 2018 to Fall 2019	63%
Fall 2019 to Fall 2020	61%
Fall 2020 to Fall 2021	61%
Fall 2021 to Fall 2022	68%

\*Retention is defined as students who were enrolled in one fall and graduated or re-enrolled in the following fall. Data excludes students enrolled at the prison as well as dual-enrolled students, with the exception of Lee Early College students.

# **Cost of CCCC vs. NC 4-Year Universities**

On average, tuition at a 4-year school in the UNC system would cost a student \$12,891 for the academic year while CCCC would cost \$1,946. That's a savings of \$10,945 per year!



#### **Graduation Rates**

The college's 150% graduation rate is 2% higher than that of its comparison group, which is comprised of a group of NC community colleges with similar student demographics.

Source: 2022 IPEDS Data Feedback Report

\* 150% Graduation Rate = # of completers within 150% of normal time

# of students in the IPEDS cohort

Graduation Rates				
	* 150% TIME GRADUATION RATES			
CCCC	35%			
IPEDS Comparison Group	33%			

# 2022 – 2023 Financial Aid

#### \$3,543

Average Financial Aid Package (all students and all aid)

#### \$3,986

**Average Pell Award** 

#### **76%**

of First Time Full Time Students Received Some Type of Financial Aid \*

# \$5,515

Average Pell Awarded for First Time Full Time Students

\*Does not include Federal CARES funds

# **CCCC** Mission, Vision, Values



# Equitable Pathways to Achievable Dreams

COMPASSION

Ē

PEOPLE

Q

COURAGE

34

INCLUSION

474

#### MISSION

Central Carolina Community College fosters individual, community, and economic development through transformative lifelong learning.

#### VISION

Exceptional learning for all.

#### VALUES

CCCC is dedicated to providing pathways to achievable dreams by cultivating a culture of care and advocacy:

Ŷ

OPPORTUNITY

**Compassion:** We recognize the challenges we all face and respond to them with empathy, understanding, and a willingness to help.

**Inclusion:** We respect and appreciate the qualities that make each of us unique at the college and in the community.

**Opportunity:** Through purposeful action, we provide pathways to achievable dreams.

Integrity: We create an environment where everyone is encouraged to consistently make choices that reflect honesty and high standards.

**Courage:** We inspire everyone to take risks and move forward in the face of challenges and uncertainty.

People: We provide students, employees, employers, supporters, and other stakeholders with the tools, learning opportunities, and support needed to be successful.

Strategic Plan Info captured from: www.cccc.edu/about/strategicplan/files/2020-2024-Strategic-Plan.pdf.

# **CCCC Foundation (2022 – 2023)**

With a June 30, 2023 endowment total of **\$6,803,369** the CCCC Foundation continually seeks support to address priority programs and needs as identified by the college's leadership. The Foundation seeks endowed support to allow the college to aid students with financial burdens through student scholarships, recruit and retain excellent faculty and staff, secure the most up-to-date instructional equipment and technology, maintain facilities, and enhance campus security among other needs to meet its mission, vision, values, and goals.

# \$1,060,044

Local Community Investment to the Foundation

### \$1,059,763

**CCCC Foundation Monies Provided to the College** 

**\$6,803,369** Endowment Total \$165,120 In-Kind Gifts

High School Equivalency and Adult High School Diploma Completion				
ACADEMIC YEAR	NUMBER OF GRADUATES			
2018 – 2019	198			
2019 – 2020	139			
2020 – 2021	77			
2021 – 2022	136			
2022 – 2023	118			

#### **Workforce Development and Innovation**

- In 2022 2023, the college served over 9,207 students with short-term training, literacy education, professional development, and personal enrichment courses.
- In 2022 2023, **170 students** successfully completed a short-term training course that prepared them for an industry recognized credential.
- 1,551 individuals participated in specialized training with a satisfaction rating of 4.8 / 5.
- Since its 2012 opening, the Howard-James Industry Training Center has served 44 unique organizations and delivered over 14,084 hours of customized training to 6,483 industry employees.
- **118 students** earned a high school credential from the CCCC Career and College Readiness Program.
- In fiscal year 2022 2023 the CCCC Small Business Center assisted in opening 27 new businesses. It helped create or retain 174 jobs and served 193 clients.
- In fiscal year 2022 2023 the CCCC Small Business Center presented 89 seminars for 1,227 attendees.
- A total of 3,416 firefighters, EMTs, paramedics, police, and correctional officers have received continuing education training through the Public Safety program during the 2022 – 2023 reporting year.
- In 2022 2023, 113 students in the Nurse Aide I program have completed the 184 hours
  of training required to sit for the National Nurse Aide Assessment Program (NNAAP) certification exam.