

2022 CCCC FACT SHEET

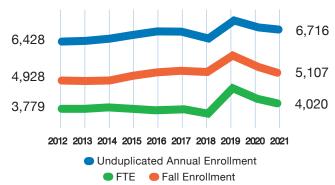
Top Five Transfer Universities

Based on CCCC graduates in 2019 - 2020 or 2020 - 2021 academic years.



Data source: National Student Clearinghouse





*Fall enrollment count differs from that reported to IPEDS. IPEDS data is a snapshot in time; the numbers reported above represent a count by the end of the term, which includes minimesters.

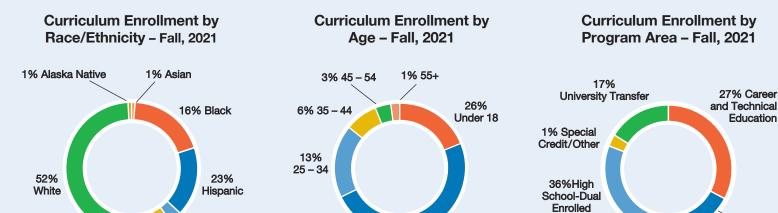
FTE = Full Time Equivalency

Sources: www.nccommunitycolleges.edu/analytics/dashboards/ instructional-fte-curriculum and

> 3% Multi 3% Unknown

Informer Reports: Enrollment by Term Curriculum Only

Promise Program Enrollment					
	2018FA	2019FA	2020FA	2021FA	
Chatham	0	140	203	142	
Harnett	0	210	234	192	
Lee	71	98	171	134	
Other	0	3	7	11	



•



Health Sciences/Pre-Health Sciences

50% 18-24

350 Students Transferred to CCCC from other schools in Fall of 2021, accounting for **7% of Fall Enrollment**

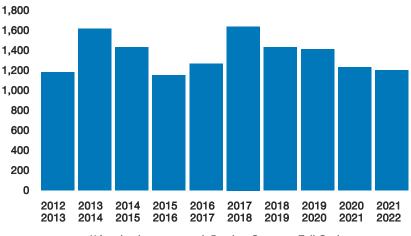
Average Class Size at CCCC in

Fall 2021 was 15.

Top 5 programs Fall 2021:

- College Transfer Pathway
- Associate in Arts
- Associate in Science
- General Occupational Technology – PreNursing
- Associate in Business Administration

Students who Earned a Credential



**Academic years are defined as Summer-Fall-Spring


Fall to Fall Curriculum Student Retention

YEARS	*RETENTION
Fall 2016 to Fall 2017	64%
Fall 2017 to Fall 2018	62%
Fall 2018 to Fall 2019	63%
Fall 2019 to Fall 2020	61%
Fall 2020 to Fall 2021	61%

*Retention is defined as students who were enrolled in one fall and graduated or re-enrolled in the following fall. Data excludes students enrolled at the prison as well as dual-enrolled students, with the exception of Lee Early College students.

Cost of CCCC vs. NC 4-Year Universities

On average, tuition at a 4-year school in the UNC system would cost a student \$12,891 for the academic year while CCCC would cost \$1,946. That's a savings of \$10,945 per year!



Graduation Rates

The college's 150% graduation rate is 7% higher than that of its comparison group, which is comprised of a group of NC community colleges with similar student demographics.

Source: 2021 IPEDS Data Feedback Report

* 150% Graduation Rate # of completers within 150% of normal time

of students in the IPEDS cohort

Graduation Rates				
	* 150% TIME GRADUATION RATES			
CCCC	35%			
IPEDS Comparison Group	33%			

2021 – 2022 Financial Aid

\$3,948

Average Financial Aid Package (all students and all aid)

\$3,692

Average Pell Award

78%

of First Time Full Time Students Received Some Type of Financial Aid *

\$5,410

Average Pell Awarded for First Time Full Time Students

*Does not include Federal CARES funds

CCCC Mission, Vision, Values



Equitable Pathways to Achievable Dreams

COMPASSION

Ē

PEOPLE

Q

COURAGE

34

INCLUSION

474

MISSION

Central Carolina Community College fosters individual, community, and economic development through transformative lifelong learning.

VISION

Exceptional learning for all.

VALUES

CCCC is dedicated to providing pathways to achievable dreams by cultivating a culture of care and advocacy:

Ŷ

OPPORTUNITY

Compassion: We recognize the challenges we all face and respond to them with empathy, understanding, and a willingness to help.

Inclusion: We respect and appreciate the qualities that make each of us unique at the college and in the community.

Opportunity: Through purposeful action, we provide pathways to achievable dreams.

Integrity: We create an environment where everyone is encouraged to consistently make choices that reflect honesty and high standards.

Courage: We inspire everyone to take risks and move forward in the face of challenges and uncertainty.

People: We provide students, employees, employers, supporters, and other stakeholders with the tools, learning opportunities, and support needed to be successful.

Strategic Plan Info captured from: www.cccc.edu/about/strategicplan/files/2020-2024-Strategic-Plan.pdf.

CCCC Foundation (2021 – 2022)

With a June 30, 2022 endowment total of **\$5,900,564** the CCCC Foundation continually seeks support to address priority programs and needs as identified by the college's leadership. The Foundation seeks endowed support to allow the college to aid students with financial burdens through student scholarships, recruit and retain excellent faculty and staff, secure the most up-to-date instructional equipment and technology, maintain facilities, and enhance campus security among other needs to meet its mission, vision, values, and goals.

\$2,674,827

Local Community Investment to the Foundation

\$1,037,969

CCCC Foundation Monies Provided to the College

\$5,900,564 Endowment Total \$8,900 In-Kind Gifts

250 students received a Foundation Scholarship in 2021 –2022

High School Equivalency and Adult High School Diploma Completion				
ACADEMIC YEAR	NUMBER OF GRADUATES			
2017 – 2018	160			
2018 – 2019	198			
2019 – 2020	139			
2020 – 2021	77			
2021 – 2022	136			

Workforce Development and Innovation

- In 2021 2022, the college served over **8,420 students** with short-term training, literacy education, professional development, and personal enrichment courses.
- In 2021 2022, 236 students successfully completed a short-term training course that prepared them for an industry recognized credential.
- Industry Services trained 819 people in fiscal year 2021 2022 through 3,005 hours of specialized industry training, while achieving a satisfaction rating of 4.8 / 5.
- Since its 2012 opening, the Howard-James Industry Training Center has served 42 unique organizations and delivered over 11,495 hours of customized training to 4,932 industry employees.
- 136 students earned a high school credential from the CCCC College and Career Readiness program in 2021 – 2022.
- In fiscal year 2021 2022 the CCCC Small Business Center assisted in opening 19 new businesses. It helped create or retain 168 jobs and served 162 clients.
- In fiscal year 2021 2022 the CCCC Small Business Center presented 64 seminars for 1,043 attendees.
- A total of 3,122 firefighters, EMTs, paramedics, police, and correctional officers have received continuing education training through the Public Safety program during the 2021 – 2022 reporting year.
- In 2021 2022, 142 students in the Nurse Aide I program have completed the 184 hours
 of training required to sit for the National Nurse Aide Assessment Program (NNAAP) certification exam.